
GT402





PRESSURE TRANSMITTER

The KONGSBERG GT402 is a type approved pressure transmitter, specially designed for maritime applications, like inert gas pressure, pump and line pressure measurements, and for level measurements in tanks. The transmitter is made in stainless steel AlSI316L and suitable for wet installations rated IP67. Available as an absolute, sealed gauge or a gauge type, with pressure ranges from 0.25 to 400 Bar.

Principle of operation

The pressure sensing element is a dry, robust ceramic sensor element, with an internal strain gauge Wheatstone-bridge. For each sensor, the characteristics of the strain gauge is digitized and stored at known applied pressure and temperature and kept in sensor memory for the sensor's lifetime. This digital calibration enables a possibility to linearize and temperature compensate each transmitter uniquely, which again ensures high accuracy and temperature stability of each measurement.

The 96 % alumina membrane is resistant to most chemicals, thus the process medium is in direct contact with the measuring membrane, and there is no need for de-coupling in the form of a filling liquid and second membrane. A filling liquid and a second membrane can be a source of errors. This is why dry capsule sensors have superior specifications compared to wet capsule versions.

Installation

The transmitter consists of a sensing element together with a signal converter unit encapsulated in a body made of stainless steel, AISI 316L. For seawater applications a transmitter with front adapter in Titanium is available.

Process connection is ISO228-G1/2A threads, male connector.

The electrical connection is by a cable gland on the connection box. Minimum requirement is $2 \times 0.5 \text{ mm}^2$ twisted pair cable with Cu-screen. The Cu-screen shall be grounded in the cable gland on the transmitter. On the monitoring side, the screen shall be grounded as near to the input channel in the monitoring cabinet/system as possible (see Figure 1).

Power supply to the transmitter is 24 VDC nominal, but the transmitter will tolerate a variation from 12 VDC to 32 VDC from the power source.

When used in hazardous areas as Intrinsic Safe apparatus, the power supply is restricted to 28 VDC. The allowable load is determined by the minimum power supply.

The KONGSBERG DZ-120 Transmitter Barrier matches the GT402 pressure transmitter perfectly, and allows the transmitter to be used in hazardous areas (for connection details, see Figure 2).

Kongsberg Maritime can deliver detailed installation instructions and necessary installation material for various applications.

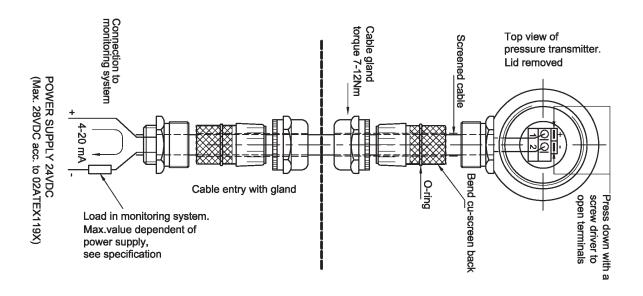


Figure 1: Electrical and mechanical installation of GT402

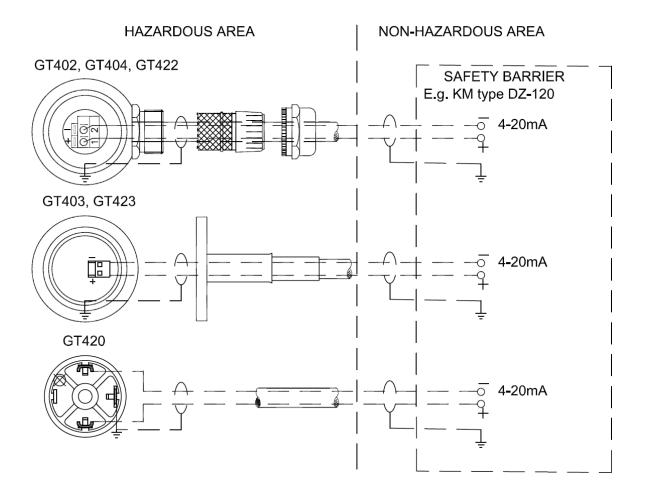


Figure 2: Connection diagram for Ex-area installations

SPECIAL CONDITIONS FOR SAFE USE

The system must be depressurized before assembly of the pressure transmitters.

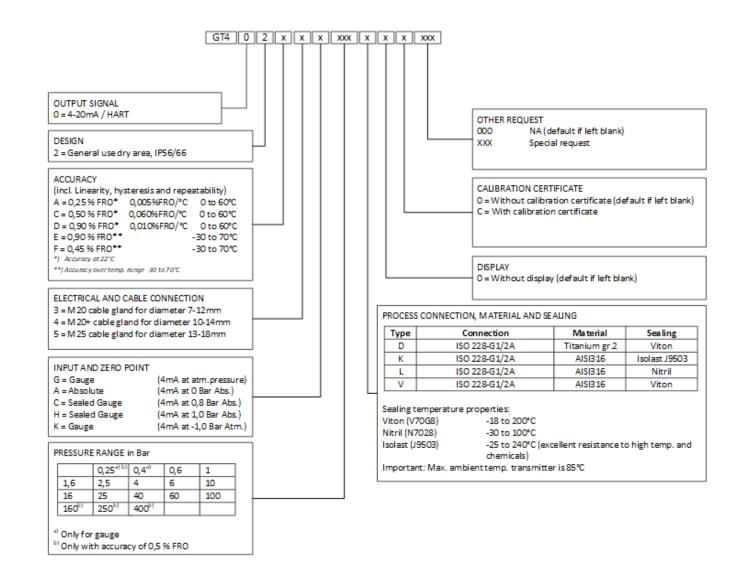


Compliance with the Essential Health and Safety Requirements has been assured by compliance with: CENELEC EN 60079-0 : 2012 and CENELEC EN 60079-11 : 2012

- The stated input values Ui, Ii and Pi are to be regarded as individual maximum values. It is a precondition that the diode safety barrier in the supply circuit has a linear resistive output characteristic.
- · When installing titanium sensors, special caution must be taken to avoid ignition hazard due to impact or friction.

For details about safe installation and various solutions for different applications, see the GT400 Series Pressure Sensor Applications Guidelines 369048.

ORDER CODE



FEATURES

- Accuracy 0.25 % of FRO**
- Temperature drift < 0.005 % of FRO**/°C
- · Pressure ranges from 0.25 to 400 Bar
- · HART compatible
- · Membrane made of 96 % alumina ceramics
- Body of AISI 316 L or titanium
- · Rugged construction

TECHNICAL SPECIFICATIONS

0.25 to 400 bar Measuring range: See order code Accuracy*: Temperature drift: See order code

Long term drift: < 0.3 % /year (% of nom. range)

4 to 20 mA / HART Output signal: Output current: 3.8 mA < Io < 21.6 mA

Output current at fault: Io ≤ 3.6 mA

Power supply: 24 VDC (12 to 32 VDC depending

on load resistance)

Load resistance: 0 to 1150 ohm depending

on power supply

Ex classification: Ex certification: NEMKO 02ATEX119X IECEx NEM 12.0008X

Environmental standards: IACS E10

CISPR 22

Operating temperature: - 45 °C to + 85 °C - 50 °C to + 100 °C Storage temperature:

Materials

Body: AISI 316 / Titanium gr.2 Membrane: 96 % alumina ceramics

Gasket: See order key

Protection grade: IP 56 (gauge transmitter)

IP 66/67 (abs. transmitter)

Weight: 0.4 kg

Cable gland: M20, M20+ or M25

Safety data

Max. input voltage: Ui = 28 VDC Max. input power: Pi = 0.85 W Ii = 150 mA Max. input current: Max. internal capacitance: Ci = 30 nF Max. internal inductance: Li = Negligible

MR (EU mutual recognition), NK, Type approvals: CCS, ABS * Including non-linearity, hysteresis and repeatibility at 22 °C. ** FRO = Full Range Output

Cover Cable gland Air ventilation at gauge type 128±1 transmitter KONGSBERG IIC T5 ® 02ATE ISO228-G1/2 20

M20 43±3

Figure 3: Dimensional sketch of GT402

Specifications subject to change without any further notice.