




CMD | 2019

### KONGSBERG MARITIME

24/09/2019

Egil Haugsdal
President Kongsberg Maritime





#### **DISCLAIMER**

CMD | 2019

This presentation contains certain forward-looking information and statements. Such forward-looking information and statements are based on the current, estimates and projections of the Company or assumptions based on information currently available to the Company. Such forward-looking information and statements reflect current views with respect to future events and are subject to risks, uncertainties and assumptions. The Company cannot give assurance to the correctness of such information and statements. These forward-looking information and statements can generally be identified by the fact that they do not relate only to historical or current facts. Forward-looking statements sometimes use terminology such as "targets", "believes", "expects", "aims", "assumes", "intends", "plans", "seeks", "will", "may", "anticipates", "would", "could", "continues", "estimate", "milestone" or other words of similar meaning and similar expressions or the negatives thereof.

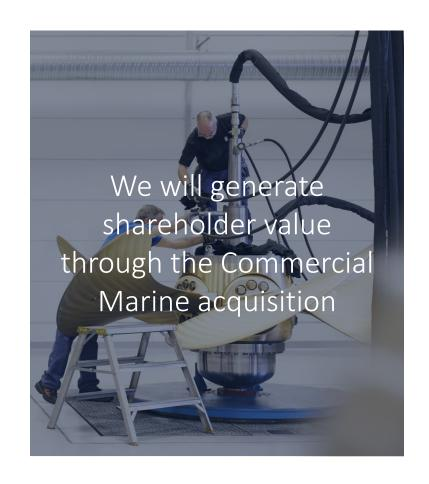
By their nature, forward-looking information and statements involve known and unknown risks, uncertainties and other important factors that could cause the actual results, performance or achievements of the Company to differ materially from any future results, performance or achievements that may be expressed or implied by the forward-looking information and statements in this presentation. Should one or more of these risks or uncertainties materialize, or should any underlying assumptions prove to be incorrect, the Company's actual financial condition or results of operations could differ materially from that or those described herein as anticipated, believed, estimated or expected.


Any forward-looking information or statements in this presentation speak only as at the date of this presentation. Except as required by the Oslo Stock Exchange rules or applicable law, the Company does not intend, and expressly disclaims any obligation or undertaking, to publicly update, correct or revise any of the information included in this presentation, including forward-looking information and statements, whether to reflect changes in the Company's expectations with regard thereto or as a result of new information, future events, changes in conditions or circumstances or otherwise on which any statement in this presentation is based.

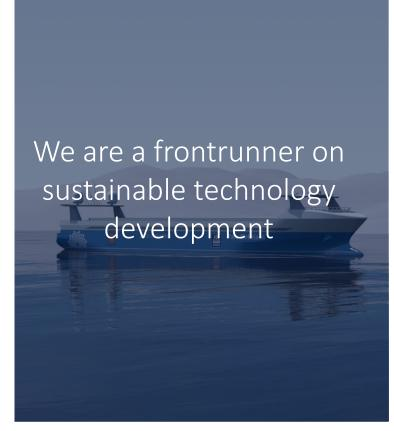
Given the aforementioned uncertainties, prospective investors are cautioned not to place undue reliance on any of these forward-looking statements.



#### **KEY TAKEAWAYS**







### KONGSBERG MARITIME



Systems on 30,000+ vessels



Employees 7,300+ people



BNOK 17+ Revenues



117 offices in 34 countries



Experience 80+ years



#### **KONGSBERG MARITIME**

Business units



**INTEGRATED SOLUTIONS** 



GLOBAL CUSTOMER SUPPORT



PROPULSION & ENGINES



SYSTEMS & DECK MACHINERY



**SENSORS & ROBOTICS** 



# THE AUTONOMY OF DEPTH GLOBAL NO. 1

CMD | 2019

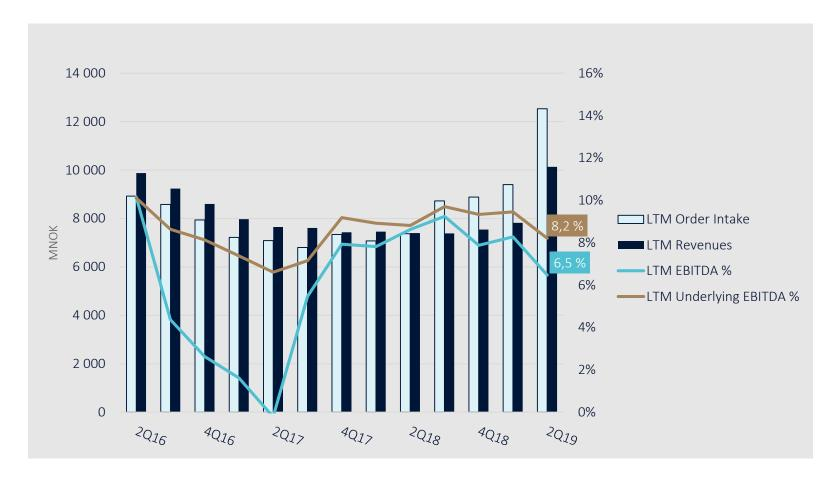


### FURTHER GROWTH OPPORTUNITIES

- US NAVY UNDERWATER
- EUROPE UNDERWATER
  - CIVIL AND DEFENCE



# WE ARE USED TO NAVIGATING IN CYCLICAL MARKETS





#### **AGENDA**

- 1. A FRONTRUNNER ON SUSTAINABLE TECHNOLOGY DEVELOPMENT
- 2. A BRIEF OVERVIEW OF OUR MARKETS
- 3. ROADMAP
- 4. KM + CM → A PERFECT FIT



### **MY GARAGE!**






# OUR TECHNOLOGY DEVELOPEMENT DRIVES GROWTH









### **KM IS A TECHNOLOGY COMPANY**





### THE OCEAN INDUSTRY IS CHANGING




**SUSTAINABILITY** 





# THE DRIVE FOR SUSTAINABLE DEVELOPMENT







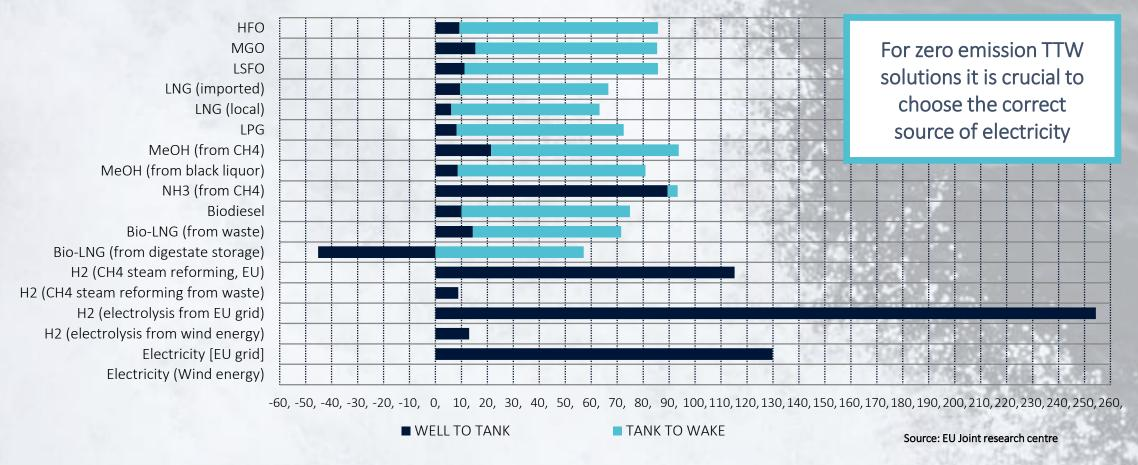



#### LIFE CYCLE EMISSIONS

Well to wake – GHG emissions

CMD | 2019

#### CO<sub>2</sub>eq emissions [g/MJ]







#### **WORKING WITH KONGSBERG**



Market leader within automation and control systems



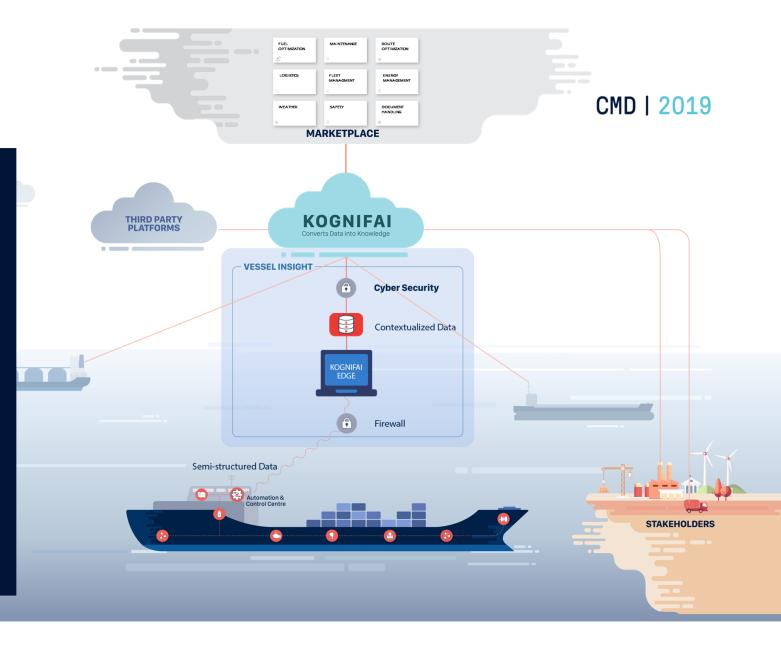
Extensive industry experience delivering Information Management Solutions



Open digital ecosystem with a broad range of 3<sup>rd</sup> party services



24/7 support and a global service network of maritime experts



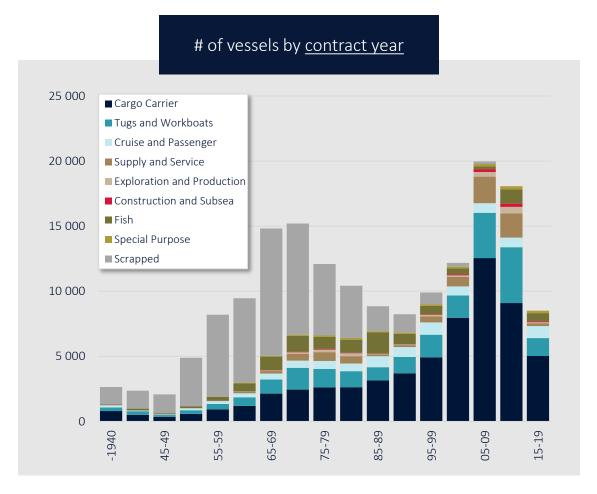


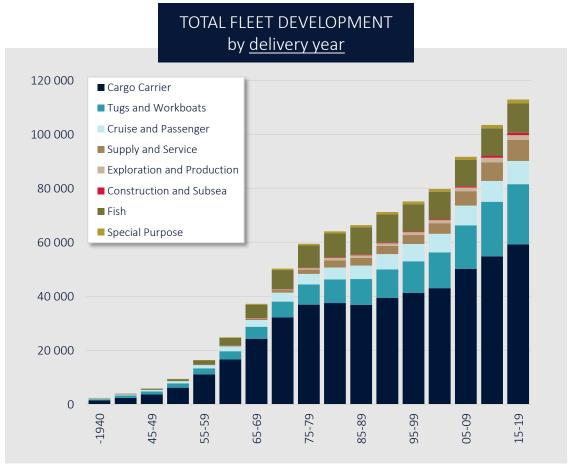
#### **AGENDA**

- 1. A FRONTRUNNER ON SUSTAINABLE TECHNOLOGY DEVELOPMENT
- 2. A BRIEF OVERVIEW OF OUR MARKETS
- 3. ROADMAP
- 4. KM + CM → A PERFECT FIT



## THE MARKET: GROWTH 2005-2014, DROP 2015-2019







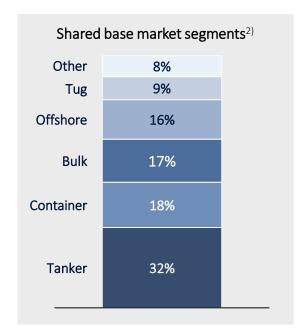
## COMBINED INSTALLED BASE OF OVER 30 000 VESSELS ACROSS RELEVANT MARKET SEGMENTS

CMD | 2019

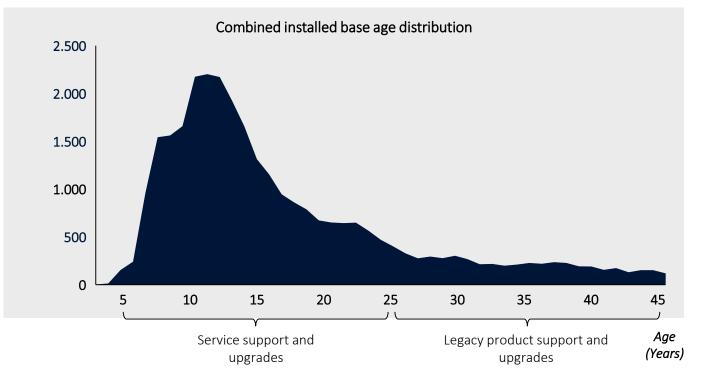


Total combined installed base<sup>1)</sup>

#### > 30 000



- 1) Based on available IMO-numbers
- Market segment split based on reported categories, which somewhat differ between CM and KM





### MERCHANT MARKET

NEWBUILD MARKET

AFTERMARKET



CMD | 2019

SCRAPPING
IMO 2020

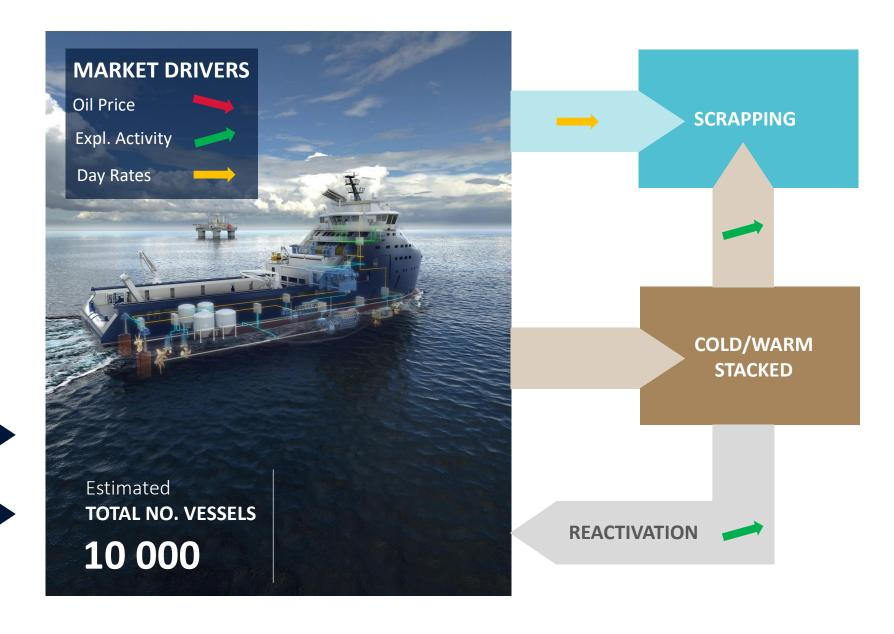


# OFFSHORE MARKET

NEWBUILD MARKET -

**AFTER MARKET** 







#### **AGENDA**

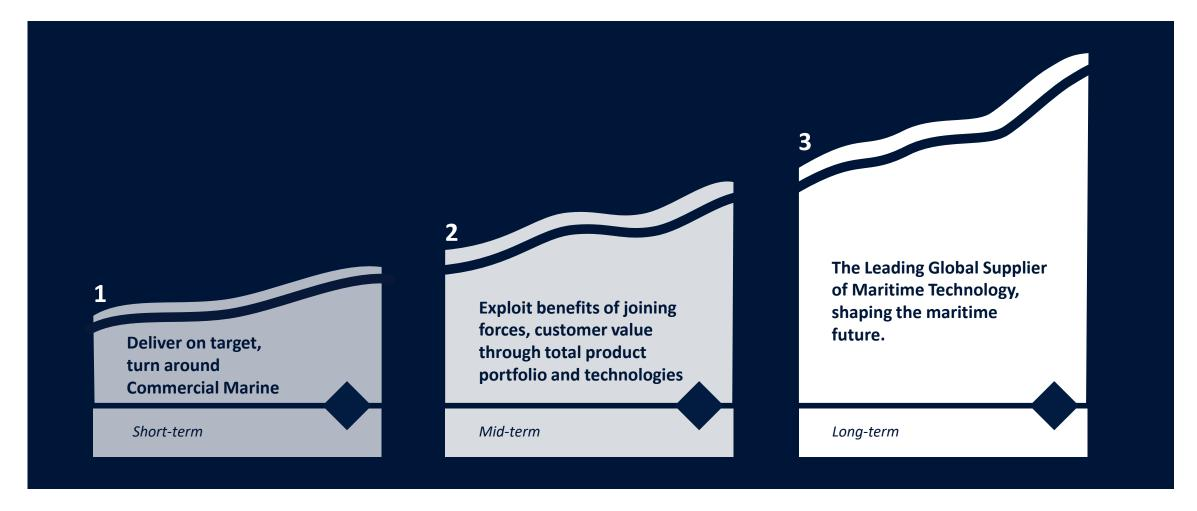
- 1. A FRONTRUNNER ON SUSTAINABLE TECHNOLOGY DEVELOPMENT
- 2. A BRIEF OVERVIEW OF OUR MARKETS
- 3. ROADMAP
- 4. KM + CM → A PERFECT FIT



#### KM ROADMAP GOING FORWARD

CMD | 2019

Best long term strategy is to secure short term profitability






#### **AGENDA**

- 1. A FRONTRUNNER ON SUSTAINABLE TECHNOLOGY DEVELOPMENT
- 2. A BRIEF OVERVIEW OF OUR MARKETS
- 3. ROADMAP
- 4. KM + CM → A PERFECT FIT



## **KM + RRCM = A GLOBAL LEADER – FROM BRIDGE TO PROPELLER**

CMD | 2019



### **INTEGRATION ON TRACK!**

- Lots of potential
- No large surprises after closing
- Several areas with extra attention
- Effects starting to materialize



#### **VALUE CAPTURE**

Broad range of measures initiated since Closing

CMD | 2019

#### Footprint & delivery streamlining

#### Activities:

- Restructuring of the loss-making Deck Machinery and Ship Design units
- Co-location of overlapping global footprint, ~20 sites
- Move non-core production activities to supply chain
- Consolidation of delivery organizations
- Direct procurement scale savings

### Planned annual run-rate savings:

~225 MNOK

#### SG&A savings and synergies

- Leverage scale within sales, support and administrative functions
- Cost-efficient set-up of group support functions
- Harmonize terms and benefits
- Indirect procurement scale savings
- IT infrastructure synergies

~225 MNOK

#### Product portfolio optimization

- Joint plan for digital marine development: Streamlining of overlapping efforts and prioritization of activities to market needs
- Consolidation of overlapping product portfolios - especially within automation
- Optimize product portfolio to meet future market needs

~50 MNOK



#### **VALUE CAPTURE**

v4

CMD | 2019

Program progressing according to plan, additional measures identified

#### Status on program execution



Realized savings YTD August of ~130 MNOK, well on track for ~200 MNOK effect realization for 2019 FY



Process concluded for ~180 FTEs out of the announced reduction of 260



Joint plan for digital marine development implemented



Restructuring of Deck Machinery and Ship Design progressing well



12 sites co-located to date



Significant realized savings through more cost efficient set-up of group support functions

#### Additional measures

- Continuous work to identify and initiate additional measures
- Close-down of Gdansk site: Non-core production activity to be moved to supply chain
- Further headcount reduction of 180-200 FTEs, due to additional identified synergies and streamlining potential
  - Deck Machinery and Ship Design restructuring
  - Gdansk close-down
  - Optimization of global service network
- Strong comfort for realization of 2022 cost saving target



#### **INTEGRATION ON PLAN**



- Strong order intake despite challenging markets
- CM delivered in Q2 EBITDA MNOK 22, excl. integration and restructuring
- Synergy and cost programs on plan
- Deck Machinery and Ship Design challenging, restructuring program initiated
- Product portfolio harmonization
- Creating shareholder value



